

Republic of the Philippines Philippine Statistics Authority

NCR Provincial Office II – Quezon City and City of Marikina

SPECIAL RELEASE

BIRTH STATISTICS IN QUEZON CITY: Year 2020

(Philippine Statistics Authority, Civil Registration Service, Vital Statistics Division)

Date of Release: March 15, 2022 Reference No.: 2022-SR-006 (POII)

Civil Registration is a continuous, permanent and compulsory recording of vital events occurring in the life of an individual such as birth, marriage and death as well as court decrees, and legal instruments affecting the civil status of an individual in appropriate registers as mandated by Act No. 3753, the Civil Registry Code.

This special release presents data on birth statistics which occurred in year 2020. Statistics were based on the births registered in Quezon City. The data on the number of births presented in this regular annual release were obtained from the vital events registered either timely or belatedly, at the City Civil Registry Office of Quezon City.

Live Birth

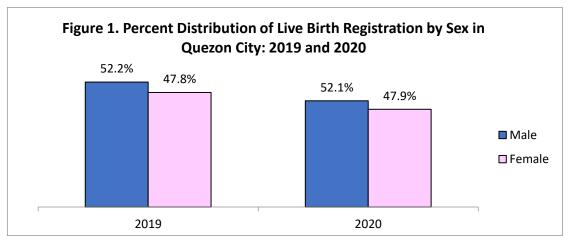
Quezon City Live Birth decreases by 14.9 percent

There were 47,715 live births registered in Quezon City for the year 2020, recording a decrease of 14.9 percent from the 56,037 live births posted for the year 2019. Of the total registered live births 24,854 or 52.1 percent were males and 22,861 or 47.9 percent were females.

Table 1. Registered Live Births by Sex in	
Quezon City: Year 2020 and 2019	

Quezon City.	1 eai 2020 ali	u 2019
Sex	2020	2019
Total	47,715	56,037
Male	24,854	29,227
Female	22,861	26,810
Not Stated	-	-

Source: Philippine Statistics Authority, Civil Registration Service, Vital Statistics Division



Source: Philippine Statistics Authority, Civil Registration Service, Vital Statistics Division

8/F EDSA Grand Residences 75 EDSA Cor. Corregidor St., Brgy. Ramon Magsaysay, Quezon City 8713-4472 /8716-0828; Dsa.ncr.pso2@gmail.com/psa.ncr.pso2cru@gmail.com; @www.psa.gov.ph Out of 47,715 total registered live births, 36,257 or 76.0 percent were timely and 11,458 or 24.0 percent were registered late.

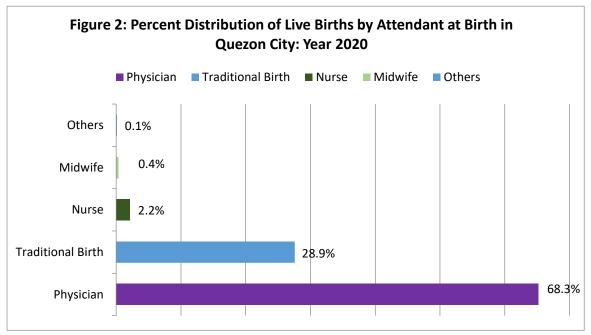
Year		Registratio	n Status	
	Total	Timely	Late	Not Stated
2020	47,715	36,257	11,458	-
2019	56,037	52,974	3,063	-

Table 2. Registered Live Births by Registration Status in Quezon City: Year 2020 and 2019

Source: Philippine Statistics Authority, Civil Registration Service, Vital Statistics Division

Five out of Seven Births are attended by Health Professionals

In Quezon City, 71.0 percent of registered birth deliveries were attended by health professionals (physicians, nurses, and midwives). This is lower than the 98.7 percent medically attended babies in the year 2019. *(Table 3)*



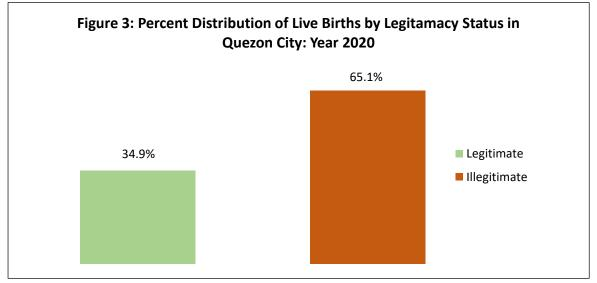
Source: Philippine Statistics Authority, Civil Registration Service, Vital Statistics Division Note: Details may not add up to total due to rounding

Among the registered live births, 46,321 or 97.1 percent were born at the hospital and 1,391 or 2.9 percent were at home. (*Table 4*)

On the average, there were about 131 babies born daily or about five (5) babies born per hour in the said period.

65.1 Percent of Live Births are from Unwed Mothers

In 2020, there were 31,041 or 65.1 percent of the total registered live births who were born out of wedlock while 16,674 registered births or 34.9 percent are legitimate. (*Table 5*)

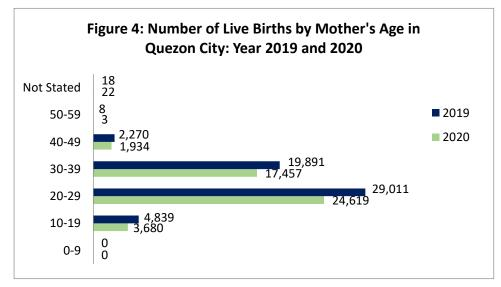


Source: Philippine Statistics Authority, Civil Registration Service, Vital Statistics Division

Almost Eight Out of 100 Live Births are Children of Teen Child-bearers

In 2020, there were 3,680 live births or 7.7 percent of the total registered live births were born by a mother at the age of nineteen (19) years old and below. This was lower than the percentage of the previous year with 4,839 or 8.6 percent.

The highest percentage of live births was delivered by a mother at the age group 20 to 29 with 24,619 cases or 51.6 percent of the total registered live births. This was 15.1 percent lower than 2019 record of 29,011 or 51.8 percent which was delivered by a mother with the same age group. *(Table 6)*



Source: Philippine Statistics Authority, Civil Registration Service, Vital Statistics Division

8/F EDSA Grand Residences 75 EDSA Cor. Corregidor St., Brgy. Ramon Magsaysay, Quezon City 8/13-4472 / 8716-0828 ; psa.ncr.pso2@gmail.com/psa.ncr.pso2cru@gmail.com; @www.psa.gov.ph

Year 2020 recorded 1.5 Percent of Twin Birth

Out of 47,715 total registered live births, 47,005 or 98.5 percent were single type of birth, 698 or 1.5 percent were twin birth and 12 or 0.0* percent were triplet.

APOLINAR F. OBLEA **Chief Statistical Specialist**

EXPLANATORY NOTES

Introduction

Vital statistics are derived from information obtained at the time when the occurrences of vital events and their characteristics are inscribed in a civil register. Vital acts and events are the births, deaths, fetal deaths, marriages, and all such events that have something to do with an individual's entrance and departure from life together with the changes in civil status that may occur to a person during his lifetime. Recording of these events in the civil register is known as vital or civil registration and the resulting documents are called vital records.

Definition of terms and concepts

Significant terminologist and descriptions in the foregoing highlights and tables are defined below. Included are some items found in the certificates and summary measure used in describing the facts of events.

Live Birth is a complete expulsion or extraction from its mother of a product of conception, irrespective of the duration of the pregnancy, which after such separation, breathes or shows any other evidence of life, such as beating of the heart, pulsation of the umbilical cord, or definite movement of voluntary muscles, whether or not the umbilical cord has been cut or the placenta is attached; each product of such a birth is considered liveborn.

Daily Average refers to the arithmetic mean of birth occurrences per day.

Place of Occurrence refers to the place where the vital event took place.

Content and Coverage of Publication

This report contains statistical tables and the highlights covering one of the vital events - births.

Year		Registratior	n Status	
	Total	Timely	Late	Not Stated
2020	47,715	36,257	11,458	-
2019	56,037	52,974	3,063	-

Table 2. Registered Live Births by Registration Status in Quezon City: Year 2020 and 2019

Source: Philippine Statistics Authority, Civil Registration Service, Vital Statistics Division

Table 3. Registered Live Birth by Attendant at Birth in Quezon City: Year 2020 and 2019

Quarter/	_			Attenda	nt at Birth		
Year	Total	Physician	Nurse	Midwife	Hilot/Unlicensed Midwife	Others	Not Stated
2020	47,715	32,608	1,073	179	13,796	59	-
2019	56,037	44,186	98	11,037	678	38	-

Source: Philippine Statistics Authority, Civil Registration Service, Vital Statistics Division

Table 4. Registered Live Births by Place Type in Quezon City: Year 2020 and 2029

Quarter/ Year			Plac	е Туре	
Quarter/ Tear	Total	Hospital	Home	Others	Not Stated
2020	47,715	46,321	1,391	3	-
2018	56,037	55,100	935	2	-

Source: Philippine Statistics Authority, Civil Registration Service, Vital Statistics Division

Table 5. Registered Live Births by Legitimacy Status in Quezon City: Year 2020

Total	Legitimate Illegitimate	Not Stated
47,715	16,674 31,041	-

Source: Philippine Statistics Authority, Civil Registration Service, Vital Statistics Division

Table 6. Registered Live Births by Age of Mother in Quezon City: Year of 2020 and 2019

Mother's Age		Number of Birth	
initial s Age	2020	2019	
Total	47,715	56,037	
0 - 9	-	-	
10-19	3,680	4,839	
20 - 29	24,619	29,011	
30 - 39	17,457	19,891	
40 - 49	1,934	2,270	
50 - 59	3	8	
60 - 69	-	-	
70 - 79	-	-	
80 - 89	-	-	
90 - 99	-	-	
Not Stated	22	18	

Source: Philippine Statistics Authority, Civil Registration Service, Vital Statistics Division

Table 7. Registered Live Births by Type of Birth in Quezon City: Year 2020

Total	Single	Twin	Triplet
47,715	47,005	698	12

Source: Philippine Statistics Authority, Civil Registration Service, Vital Statistics Division

8/F EDSA Grand Residences 75 EDSA Cor. Corregidor St., Brgy. Ramon Magsaysay, Quezon City 8713-4472 / 8716-0828 ; Psa.ncr.pso2@gmail.com/psa.ncr.pso2cru@gmail.com;
www.psa.gov.ph 7