



TY OF MUNTINLUPA



6,045 Live Births

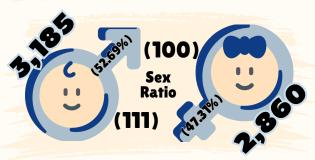
> **Usual Residence** of Mother



2.88%

Increase vs 2022

(5,876)



69%

Percentage share in NCR (Rank 9)



.87%

(1.550)



58%

Percentage (Rank 8)



Deaths

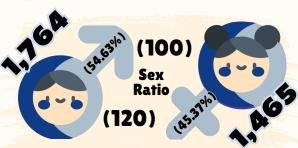
Usual Residence of Deceased



Increase vs 2022

(3,135)



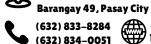


.92%

Percentage share in NCR (Rank 10)

Icons made by Freepik from www.flaticon.com

3rd Floor, STWLPC Building, 336-338 Sen. Gil Puyat Avenue (Buendia)



ISO 9001



ncr5@psa.gov.ph psa.gov.ph



REPUBLIC OF THE PHILIPPINES
PHILIPPINE STATISTICS AUTHORITY NCR - PROVINCIAL STATISTICAL OFFICE V LAS PIÑAS • MUNTINLUPA • PARAÑAQUE • PASAY



STATISTICS

23 VITAL

December 2023

Source: Philippine Statistics Authority, Civil Registration Service, Vital Statistics Division